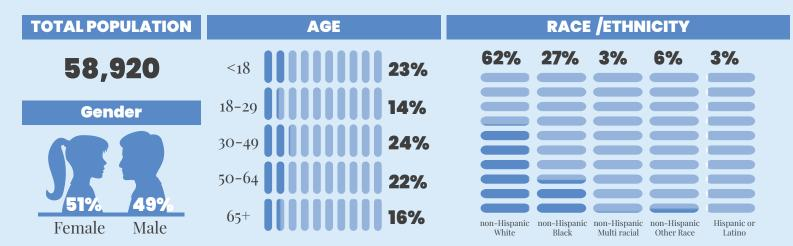
Community Data Profile

2025







LANGUAGE SPOKEN AT HOME

English Only





DISABILITY

Total Population
living with a disability

Children living with a % disability

INDEPENDENT LIVING DIFFICULTY



6% **Total Population** with an independent living difficulty



ECONOMIC STABILITY | 2023

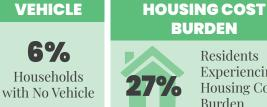




UNEMPLOYMENT 4% Population 16 and

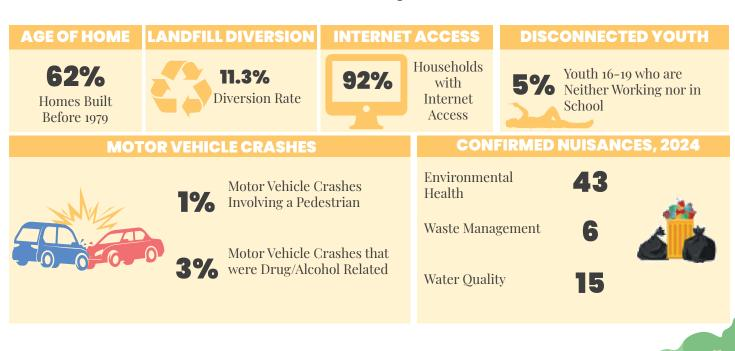
Older Unemployed







NEIGHBORHOOD & BUILT ENVIRONMENT 2023





HEALTHCARE & HEALTH OUTCOMES | 2019-2023

UNINSURED MORTALITY 2,328 103 Total Population Children Uninsured 2023 PER 100,000 Uninsured 2023 **PER 100,000** Age Adjusted Overall Age Adjusted Lung Mortality Rate Cancer Mortality Rate **TOBACCO ASTHMA** 96 188 11% **PER 100,000 PER 100,000** Asthma Related Age Adjusted Drug Age Adjusted Deaths where Tobacco Emergency Dept. Visits Homicide Rate Overdose Mortality Rate Contributed to the Death 2023* HIV **HEPATITIS C** 0.6 **PER 100,000 PER 1,000** 12 84 Age Adjusted Child Fatality Rate **PER 100,000 PER 100,000** Suicide Rate Rate of new HIV Diagnosis Hepatitis C Rate 7.8 **AVERAGE LIFE EXPECTANCY PER 1,000**

Infant Mortality Rate

*NOTE | This data is ZIP codes that cover Colerain Township. These ZIP codes are: 45002, 45231, 45239, 45247, 45251, 45252

Average Life Expectancy in Years

CONTACT US

Hamilton County 250 William Howard Taft Rd Cincinnati, Ohio 45219 (513) 946.7800

www.hamiltoncountyhealth.org

WE'RE SOCIAL!

Follow us on your favorite social media platform



@HAMCOHEALTH

Use the QR Code below for additional information about the data in this report.

