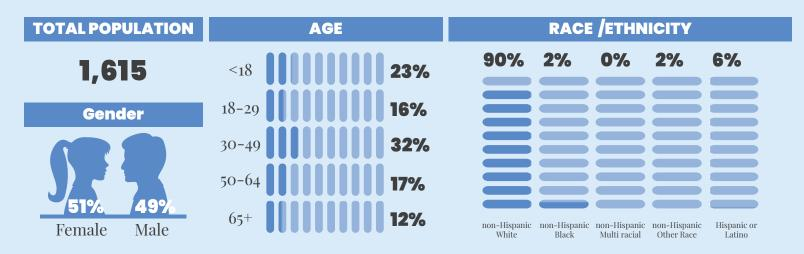
# Community Data Profile

# **FAIRFAX**

· 2025 ·



## **DEMOGRAPHICS** | 2023



# **LANGUAGE SPOKEN AT HOME**

96% English Only





#### **DISABILITY**

Total Population
living with a disability

13% Children living with a disability

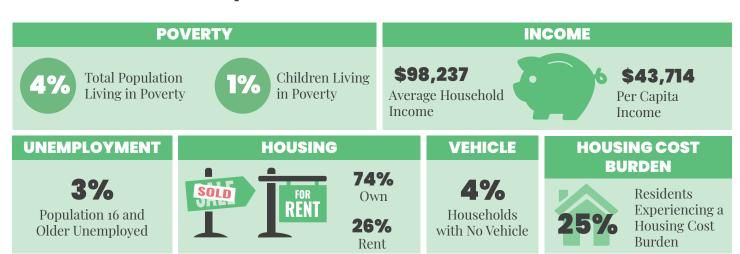
# INDEPENDENT LIVING DIFFICULTY



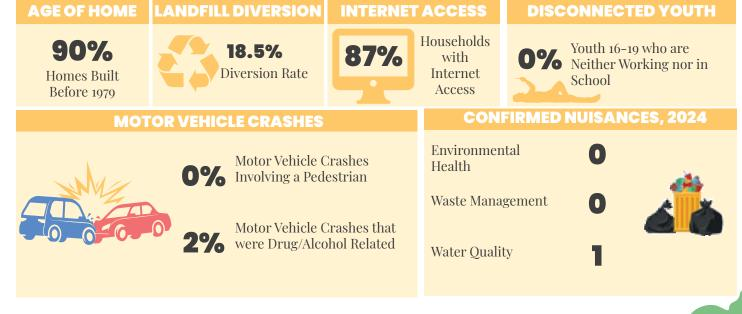
**4%**Total Population with an independent living difficulty



## **ECONOMIC STABILITY** | 2023



# **NEIGHBORHOOD & BUILT ENVIRONMENT** | 2023





# **HEALTHCARE & HEALTH OUTCOMES | 2019-2023**

#### **UNINSURED**

Total Population Uninsured 2023

Children 1% Uninsured 2023

#### **TOBACCO**

17%

Deaths where Tobacco Contributed to the Death

HIV

0.0 **PER 1,000** 

Rate of new HIV Diagnosis

#### **ASTHMA**

23

Asthma Related Emergency Dept. Visits 2023\*

**HEPATITIS C** 

0.2 **PER 1,000** 

Hepatitis C Rate

#### **AVERAGE LIFE EXPECTANCY**

75.4 Average Life Expectancy in Years

#### **MORTALITY**

**PER 1,000** 

Age Adjusted Overall Mortality Rate

> 0.0 **PER 1,000**

Age Adjusted Drug Overdose Mortality Rate

**PER 1,000** 

Age Adjusted Suicide Rate

0.0 **PER 1,000** 

**Infant Mortality Rate** 

1.4 **PER 100,000** 

Age Adjusted Lung Cancer Mortality Rate

> 0.0 **PER 1,000**

Age Adjusted Homicide Rate

> 0.5 **PER 1,000**

Child Fatality Rate



\*NOTE | This is data is ZIP codes that cover Fairfax. These ZIP codes are: 45227

# **CONTACT US**

Hamilton County Public Health 250 William Howard Taft Rd Cincinnati, Ohio 45219 (513) 946.7800

# www.hamiltoncountyhealth.org

# **WE'RE SOCIAL!**

Follow us on your favorite social media platform



# @HAMCOHEALTH

Use the QR Code below for additional information about the data in this report.

