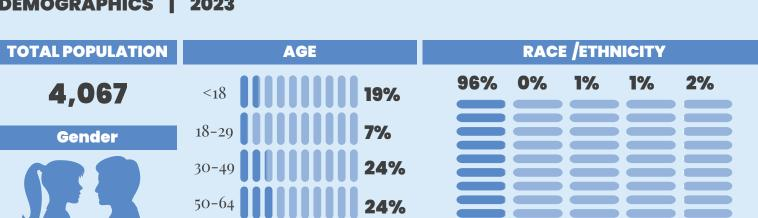
# Community Data Profile

# TOWNS

2025

**DEMOGRAPHICS** 2023

Male



25%

# **LANGUAGE SPOKEN AT HOME**



Female





#### **DISABILITY**

Total Population living with a disability

Children living with a % disability

## **INDEPENDENT LIVING DIFFICULTY**



non-Hispanic non-Hispanic non-Hispanic

Multi racial

**Total Population** with an independent living difficulty



## **ECONOMIC STABILITY** | 2023





2%
Population 16 and Older Unemployed



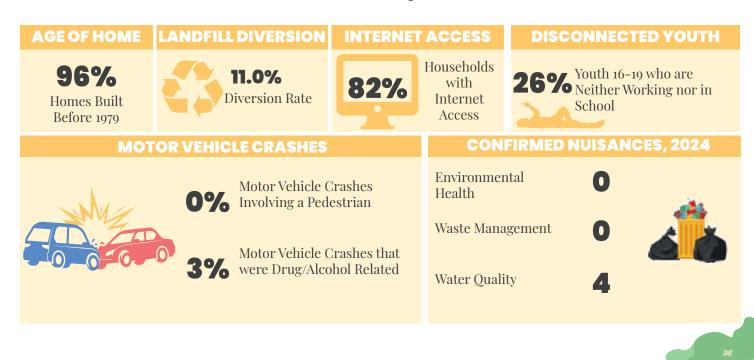
4%
Households
with No Vehicle


**VEHICLE** 

Residents
Experiencing a
Housing Cost
Burden

**HOUSING COST** 

# NEIGHBORHOOD & BUILT ENVIRONMENT | 2023





# **HEALTHCARE & HEALTH OUTCOMES** | 2019-2023

#### **UNINSURED**

Total Population Uninsured 2023

O% Children Uninsured 2023

#### **TOBACCO**

11%

Deaths where Tobacco Contributed to the Death

HIV

**0.0** PER 1,000

Rate of new HIV Diagnosis

#### **ASTHMA**

24

Asthma Related Emergency Dept. Visits 2023\*

#### **HEPATITIS C**

**0.8** PER 1,000

Hepatitis C Rate

#### **AVERAGE LIFE EXPECTANCY**

73.8

Average Life Expectancy in Years

#### **MORTALITY**

**27** PER 1,000

Age Adjusted Overall Mortality Rate

**0.8** PER 1,000

Age Adjusted Drug Overdose Mortality Rate

**0.5** PER 1,000

Age Adjusted Suicide Rate

**11** PER 1,000

Infant Mortality Rate

1.3 PER 1,000

Age Adjusted Lung Cancer Mortality Rate

**O.O** PER 1,000

Age Adjusted Homicide Rate

**0.8** PER 1,000

Child Fatality Rate



\*NOTE | This data is for ZIP codes that cover Harrison Township. These ZIP codes are: 45030

# **CONTACT US**

Hamilton County Public Health 250 William Howard Taft Rd Cincinnati, Ohio 45219 (513) 946.7800

# www.hamiltoncountyhealth.org

# **WE'RE SOCIAL!**

Follow us on your favorite social media platform



# @HAMCOHEALTH

Use the QR Code below for additional information about the data in this report.

