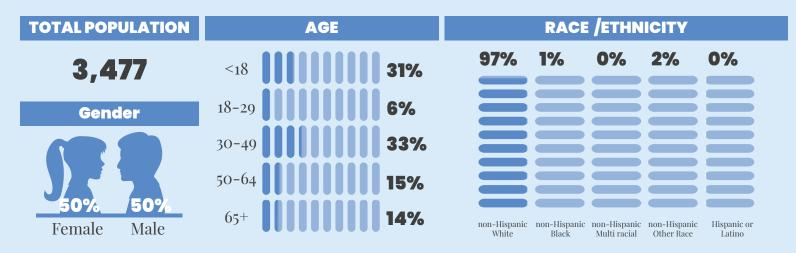
## Community Data Profile

# MARIEMONT

· 2025 •



## **DEMOGRAPHICS** | 2023



## **LANGUAGE SPOKEN AT HOME**



1% Spanish



## **DISABILITY**

**7%** Total Population living with a disability

Children living with a disability

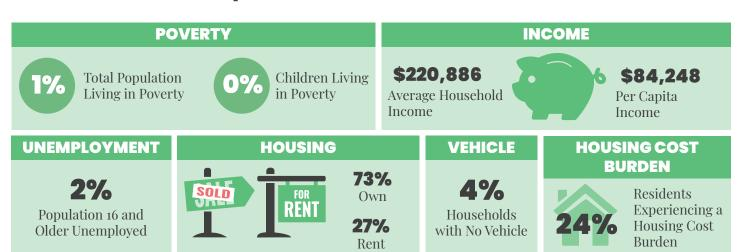
# INDEPENDENT LIVING DIFFICULTY



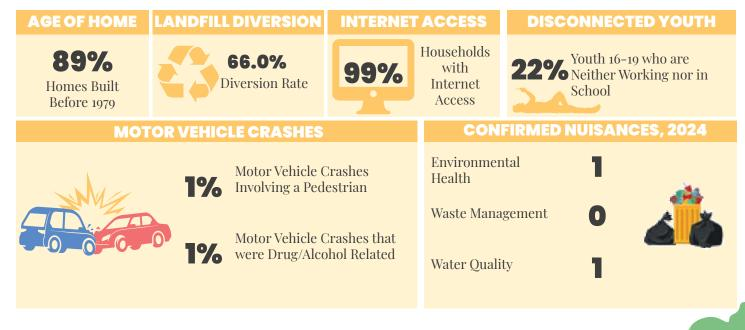
**3%**Total Population with an independent living difficulty



## **ECONOMIC STABILITY** | 2023



## **NEIGHBORHOOD & BUILT ENVIRONMENT | 2023**





## **HEALTHCARE & HEALTH OUTCOMES** | 2019-2023

# Total Population Uninsured 2023 Children Uninsured 2023

## **TOBACCO**

7%

Deaths where Tobacco Contributed to the Death

## HIV

**0.0** PER 1,000

Rate of new HIV Diagnosis

## **ASTHMA**

23

Asthma Related Emergency Dept. Visits 2023\*

## **HEPATITIS C**

**0.5** PER 1,000

Hepatitis C Rate

## **AVERAGE LIFE EXPECTANCY**

80.5

Average Life Expectancy in Years

## **MORTALITY**

18 PER 1,000

Age Adjusted Overall Mortality Rate

**O.1** PER 1,000

Age Adjusted Drug Overdose Mortality Rate

**O.1** PER 1,000

Age Adjusted Suicide Rate

**O.O** PER 1,000

Infant Mortality Rate

**0.5** PER 1,000

Age Adjusted Lung Cancer Mortality Rate

**O.O** PER 1,000

Age Adjusted Homicide Rate

**O.O** PER 1,000

Child Fatality Rate



\*NOTE | This data is for ZIP codes that cover Mariemont These ZIP codes are: 45227

## **CONTACT US**

Hamilton County Public Health 250 William Howard Taft Rd Cincinnati, Ohio 45219 (513) 946.7800

## www.hamiltoncountyhealth.org

## **WE'RE SOCIAL!**

Follow us on your favorite social media platform



## @HAMCOHEALTH

Use the QR Code below for additional information about the data in this report.

