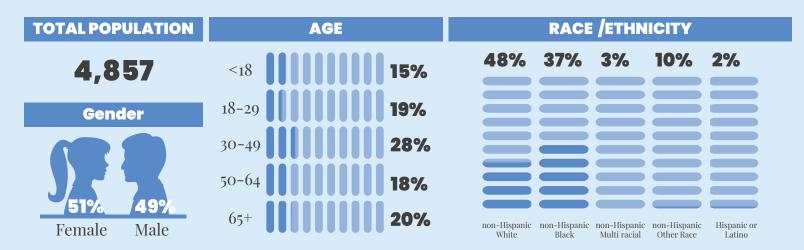
Community Data Profile

ILVERTON

2025



DEMOGRAPHICS 2023



LANGUAGE SPOKEN AT HOME

English Only



Spanish



DISABILITY

20% Total Population disability

Children living with a 9% disability

INDEPENDENT LIVING DIFFICULTY



Total Population with an independent living difficulty



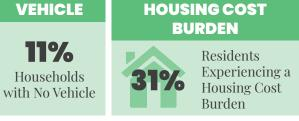
ECONOMIC STABILITY | 2023



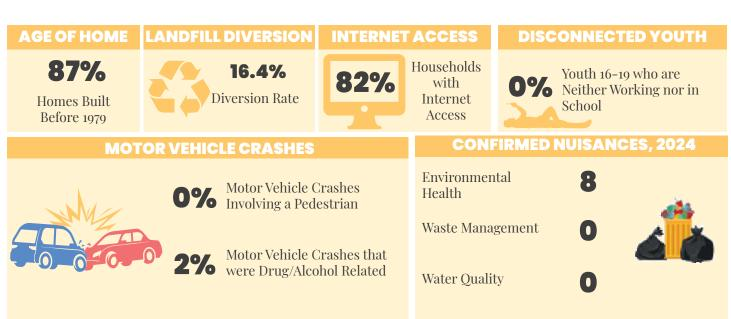


3%
Population 16 and Older Unemployed





NEIGHBORHOOD & BUILT ENVIRONMENT | 2023





HEALTHCARE & HEALTH OUTCOMES | 2019-2023

UNINSURED

7% Total Population Uninsured 2023

5% Children Uninsured 2023

TOBACCO

11%

Deaths where Tobacco Contributed to the Death

HIV

0.3 PER 1,000

Rate of new HIV Diagnosis

ASTHMA

31

Asthma Related Emergency Dept. Visits 2023*

HEPATITIS C

0.7 PER 1,000

Hepatitis C Rate

AVERAGE LIFE EXPECTANCY

73.1

Average Life Expectancy in Years

MORTALITY

26 PER 1,000

Age Adjusted Overall Mortality Rate

0.8 PER 1,000

Age Adjusted Drug Overdose Mortality Rate

0.2 PER 1,000

Age Adjusted Suicide Rate

6.4 PER 1,000

Infant Mortality Rate

1.0 PER 1,000

Age Adjusted Lung Cancer Mortality Rate

0.2 PER 1,000

Age Adjusted Homicide Rate

0.7 PER 1,000

Child Fatality Rate



*NOTE | This is data is ZIP codes that cover Silverton. These ZIP codes are: 45213, 45236, 45243

CONTACT US

Hamilton County Public Health 250 William Howard Taft Rd Cincinnati, Ohio 45219 (513) 946.7800

www.hamiltoncountyhealth.org

WE'RE SOCIAL!

Follow us on your favorite social media platform



@HAMCOHEALTH

Use the QR Code below for additional information about the data in this report.

